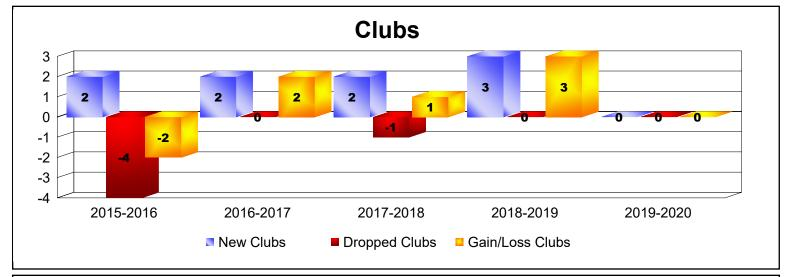
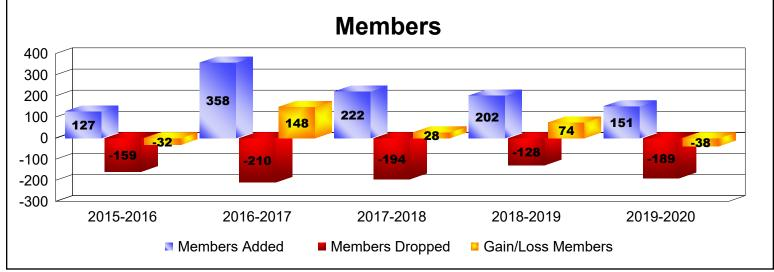
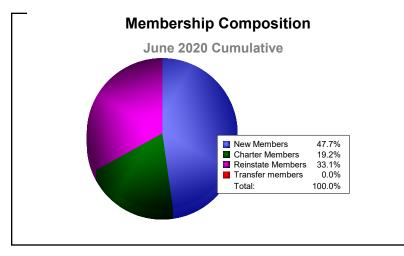
District R 2

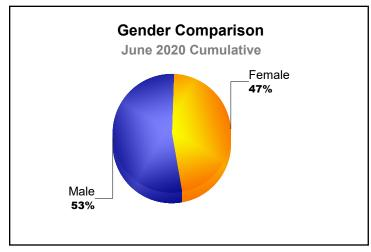
As of June 2020 Cumulative

Year	New Clubs	Dropped Clubs	Gain/ Loss Clubs	New Members	Charter Members	Reinstate Members	Transfer Members	Total Member Added	Total Members Dropped	Gain/ Loss Members
2015-2016	2	-4	-2	79	44	1	3	127	-159	-32
2016-2017	2	0	2	228	91	38	1	358	-210	148
2017-2018	2	-1	1	161	55	5	1	222	-194	28
2018-2019	3	0	3	104	84	10	4	202	-128	74
2019-2020	0	0	0	72	29	50	0	151	-189	-38
Average	2	-1	1	129	61	21	2	212	-176	36









MBR0065 Page 1 of 1 7/7/2020 3:47:02AM